SUMMER COOLING





NEW PRODUCT!



LED LIGHT VERSIONS AVAILABLE



True Spin Technology[™] is a unique motor housing design that helps minimise vibration and reduce the need for balancing upon install.







HI-TEC



REVERSIBLE



ECO

POWER SAVING





| Model | Colour | Sweep Size mm | Motor Watt H/M/L | Speed H/M/L (RPM) | Airflow M ³ /Hour | Blade Count | Blade Material | LED | Output | 4 Step Dimmable | Tri Colour | Compatible Remote |
|-----------------------|----------------------|------------------|---------------------|----------------------|---------------------------------|----------------|-------------------|-----|--------|--------------------|---------------|----------------------|
| SPY1254WH/TI/BL | White/Titanium/Black | 1250 | 55/34/14 | 230/170/107 | 12,780 | 4 | PC* | N/A | N/A | N/A | N/A | SPYRFR5056 |
| SPY1254WH-L/TI-L/BL-L | White/Titanium/Black | 1250 | 55/34/14 | 230/170/107 | 12,780 | 4 | PC* | 20w | 2050Lm | Yes | Yes | SPYRFR5056 |
| SPY1254TK/WN | Teak/Walnut | 1250 | 55/34/14 | 230/170/107 | 12,780 | 4 | PC* | N/A | N/A | N/A | N/A | SPYRFR5056 |
| SPY1254TK-L/WN-L | Teak/Walnut | 1250 | 55/34/14 | 230/170/107 | 12,780 | 4 | PC* | 20w | 2050Lm | Yes | Yes | SPYRFR5056 |
| SPY1424WH/TI/BL | White/Titanium/Black | 1400 | 68/22/13 | 220/140/100 | 13,980 | 4 | PC* | N/A | N/A | N/A | N/A | SPYRFR5056 |
| SPY1424WH-L/TI-L/BL-L | White/Titanium/Black | 1400 | 68/22/13 | 220/140/100 | 13,980 | 4 | PC* | 20w | 2050Lm | Yes | Yes | SPYRFR5056 |
| SPY1424TK/WN | Teak/Walnut | 1400 | 68/22/13 | 220/140/100 | 13,980 | 4 | PC* | N/A | N/A | N/A | N/A | SPYRFR5056 |
| SPY1424TK-L/WN-L | Teak/Walnut | 1400 | 68/22/13 | 220/140/100 | 13,980 | 4 | PC* | 20w | 2050Lm | Yes | Yes | SPYRFR5056 |

2 | www.ventair.com.au

*PC: Polycarbonate Blades





TITANIUM

1250MM

1400MM

TWO SIZES: SPYDA⁵⁰ SPYDA⁵⁶

5 COLOUR OPTIONS

••11

-UI

SATIN WHITE

TEAK

WALNUT

MATTE BLACK

Product appearance may slightly vary.

ventair.

www.ventair.com.au | 3

SPYDA BLADE THE CEILING FAN REVOLUTION

LED LIGHT VERSIONS AVAILABLE



True Spin Technology[™] is a unique motor housing design that helps minimise vibration and reduce the need for balancing upon install.



| Model | Colour | Sweep Size mm | Motor Watt H/M/L | Speed H/M/L (RPM) | Airflow M ³ /Hour | Blade Count | Blade Material | LED | Output | 4 Step Dimmable | Tri Colour | Compatible Remote |
|------------------------|----------------------|------------------|---------------------|----------------------|---------------------------------|----------------|-------------------|-----|--------|--------------------|---------------|----------------------|
| SPY903WH/TI/BL | White/Titanium/Black | 900 | 60/24/16 | 280/210/150 | 7,400 | 3 | PC* | N/A | N/A | N/A | N/A | N/A |
| SPY1253NWH/TI/BL | White/Titanium/Black | 1250 | 55/34/14 | 230/170/107 | 12,600 | 3 | PC* | N/A | N/A | N/A | N/A | SPYRFR5056 |
| SPY1253WH-L/TI-L/BL-L | White/Titanium/Black | 1250 | 55/34/14 | 230/170/107 | 12,600 | 3 | PC* | 20w | 2050Lm | Yes | Yes | SPYRFR5056 |
| SPY1253NBAM/TK/WN | Bamboo/Teak/Walnut | 1250 | 55/34/14 | 230/170/107 | 12,600 | 3 | PC* | N/A | N/A | N/A | N/A | SPYRFR5056 |
| SPY1253BAM-L/TK-L/WN-L | Bamboo/Teak/Walnut | 1250 | 55/34/14 | 230/170/107 | 12,600 | 3 | PC* | 20w | 2050Lm | Yes | Yes | SPYRFR5056 |
| SPY1423NWH/TI/BL | White/Titanium/Black | 1400 | 68/22/13 | 220/140/100 | 13,320 | 3 | PC* | N/A | N/A | N/A | N/A | SPYRFR5056 |
| SPY1423WH-L/TI-L/BL-L | White/Titanium/Black | 1400 | 68/22/13 | 220/140/100 | 13,320 | 3 | PC* | 20w | 2050Lm | Yes | Yes | SPYRFR5056 |
| SPY1423NBAM/TK/WN | Bamboo/Teak/Walnut | 1400 | 68/22/13 | 220/140/100 | 13,320 | 3 | PC* | N/A | N/A | N/A | N/A | SPYRFR5056 |
| SPY1423BAM-L/TK-L/WN-L | Bamboo/Teak/Walnut | 1400 | 68/22/13 | 220/140/100 | 13,320 | 3 | PC* | 20w | 2050Lm | Yes | Yes | SPYRFR5056 |
| SPY1573NWH/TI/BL | White/Titanium/Black | 1570 | 100/62/27 | 200/150/90 | 15,300 | 3 | PC* | N/A | N/A | N/A | N/A | SPYRFR62 |
| SPY1573WH-L/TI-L/BL-L | White/Titanium/Black | 1570 | 100/62/27 | 200/150/90 | 15,300 | 3 | PC* | 20w | 2050Lm | Yes | Yes | SPYRFR62 |
| SPY1573NBAM/TK/WN | Bamboo/Teak/Walnut | 1570 | 100/62/27 | 200/150/90 | 15,300 | 3 | PC* | N/A | N/A | N/A | N/A | SPYRFR62 |
| SPY1573BAM-L/TK-L/WN-L | Bamboo/Teak/Walnut | 1570 | 100/62/27 | 200/150/90 | 15,300 | 3 | PC* | 20w | 2050Lm | Yes | Yes | SPYRFR62 |

*PC: Polycarbonate Blades









Product appearance may slightly vary.

ventair

www.ventair.com.au | 5

NEW PRODUCT!





True Spin Technology[™] is a unique motor housing design that helps minimise vibration and reduce the need for balancing upon install.



New Glass fibre Composite Blades for increased strength and durability



Durable corrosion proof components and UV protection allows the Spinika to be safely used for both indoor/covered outdoor and commercial applications



Low noise output makes the Spinika an ideal fan for bedrooms



Highest Quality Japanese bearings create a smooth running long life fan that is guaranteed to give years of trouble free operation



Fully integrated 20 watt LED Light with high lumen output



Unique dimming function allows 25%, 50%, 75% or 100% light output



New aerodynamic blade design for highest levels of air movement

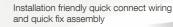


ECO Switch Setting. A pre selected speed setting allows the fan to run at a reduced running cost whilst maintaining adequate air circulation



Reversible airflow option for summer or winter







Three light colour options: cool, natural or warm white to suit your preference



Hi-Tec UV coating for exceptional durability and protection against harsh Aussie conditions

| Model | Colour | Sweep Size mm | Motor Watt H/M/L | Speed H/M/L (RPM) | Airflow M ³ /Hour | Blade Count | Blade Material | LED | Output | 4 Step Dimmable | Tri Colour | Compatible Remote |
|-----------------------|----------------------|------------------|---------------------|----------------------|---------------------------------|----------------|-------------------|-----|--------|--------------------|---------------|----------------------|
| SPN1204WH/TI/BL | White/Titanium/Black | 1220 | 68/22/13 | 220/160/100 | 12,480 | 4 | GFC* | N/A | N/A | N/A | N/A | SPNRFR |
| SPN1204WH-L/TI-L/BL-L | White/Titanium/Black | 1220 | 68/22/13 | 220/160/100 | 12,480 | 4 | GFC* | 20w | 2050Lm | Yes | Yes | SPNRFR |
| SPN1304WH/TI/BL | White/Titanium/Black | 1300 | 100/62/27 | 220/160/100 | 15,000 | 4 | GFC* | N/A | N/A | N/A | N/A | SPNRFR |
| SPN1304WH-L/TI-L/BL-L | White/Titanium/Black | 1300 | 100/62/27 | 220/160/100 | 15,000 | 4 | GFC* | 20w | 2050Lm | Yes | Yes | SPNRFR |

6 | www.ventair.com.au

*GFC: Glass Fibre Composite





Product appearance may slightly vary.







True Spin Technology[™] is a unique motor housing design that helps minimise vibration and reduce the need for balancing upon install.

| SPYL Remo | | spii Rem | |
|---------------------|--|-------------|---|
| Model | Description | Model | Description |
| SPYRFR5056 | Three speed radio frequency remote control kit. Quick connect wiring. Suitable for 50" and 56" Spyda Ceiling Fans. | SPNRFR | Three speed radio frequency remote control kit. Quick connect |
| SPYRFR62 | Three speed radio frequency remote control kit. Quick connect wiring. Suitable for 60" Spyda Ceiling Fans. | SPINKFK | wiring. Suitable for Spinika Ceiling Fans. |

Product appearance may slightly vary.



| | | Î | | |
|---------------|-----------------|----------------------|-------------|-----------|
| | | | | 5 |
| spyl Exten | za sion Rods | SPIN Exten | sion Rods | A CONNECT |
| | | | | A CONNECT |
| Exten | sion Rods | Exten Model | Description | |
| Exten | Description | Exten | Description | |



Extension Rod Joiner Kit - Matte Black.

Extension Rod Joiner Kit - Titanium.

| J-Hoo | k |
|---------|------------------------------------|
| Model | Description |
| SPYJHWH | J-Hook hanging pack - Satin White. |
| SPYJHTI | J-Hook hanging pack - Titanium. |
| SPYJHBL | J-Hook hanging pack - Matte Black. |

SPYDA AND SPINIKA

| 100 | Lair | |
|-----|--------------|---|
| | L OII | m |

SPJKBL

SPJKTI









Harmony II

1220MM NEW GENERATION DESIGNER CEILING FAN

- Latest ceiling fan technology and design.
- Excellent air circulation and cooling effect.
- Pre-balanced for smoother, quieter operation.
- High quality 18W LED light option.

- Four precision moulded ABS blades.
- Premium long life motor and components.
- Reversible airflow option for summer or winter.
- Quick connect wiring and fittings for easy install.



| - | Model | Colour I | | LED Output CC | | Sweep Size | Blade Count | Blade Material | Motor Watt | Speed H/M/L (RPM) | Remote Adaptable |
|---|-----------------------|----------------------|-----|---------------|-------|---------------|----------------|-------------------|---------------|----------------------|---------------------|
| | HAR1204WH/TI/BL | White/Titanium/Black | N/A | N/A | N/A | 1220mm | 4 | ABS | 75w | 239/174/125 | NGCFRC or UCFR |
| | HAR1204WH-L/TI-L/BL-L | White/Titanium/Black | 18W | 1500Lm | 4000K | 1220mm | 4 | ABS | 75w | 239/174/125 | NGCFRC or UCFR |





Royale II

1320MM NEW GENERATION DESIGNER CEILING FAN

- Latest ceiling fan technology and design.
- Excellent air circulation and cooling effect.
- Pre-balanced for smoother, quieter operation.
- High quality 18W LED light option.
- Four precision moulded ABS blades.

- Premium long life motor and components.
- · Reversible airflow option for summer or winter.
- · Quick connect wiring and fittings for easy install.
- Timber look range has an oiled rubbed bronze motor housing and canopy.

| Model | Colour | LED | LED Output | | Sweep Size | Blade Count | Blade Material | Motor Watt | Speed H/M/L (RPM) | Remote Adaptable |
|-----------------------|----------------------|-----|------------|-------|---------------|----------------|-------------------|---------------|----------------------|---------------------|
| R0Y1304WH/TI/BL | White/Titanium/Black | N/A | N/A | N/A | 1320mm | 4 | ABS | 75w | 210/150/102 | NGCFRC or UFRC |
| R0Y1304L0/WN | Light Oak/Walnut | N/A | N/A | N/A | 1320mm | 4 | ABS | 75w | 210/150/102 | NGCFRC or UFRC |
| R0Y1304WH-L/TI-L/BL-L | White/Titanium/Black | 18w | 1500Lm | 4000K | 1320mm | 4 | ABS | 75w | 210/150/102 | NGCFRC or UFRC |









ENERGY SAVING DC





Royale DC

1320MM NEW GENERATION DC CEILING FAN

- Latest in Energy Saving DC ceiling fan technology.
- Suitable for indoor and covered outdoor applications.
- Five speed RF Remote control with timer included.
- High quality 18W LED light option.

DC Fans will use approximately 50-75% LESS POWER than a comparable AC fan with similar performance levels.

- Pre-balanced for smoother, quieter performance.
- Four precision moulded ABS blades.
- Reversible function conveniently located on the remote.
- Quick connect wiring and fittings for easy install.

| Model | Colour | LED | LED Output | | Sweep Size | Blade Count | Blade Material | Motor Watt | Speed H to L (RPM) | Remote Control |
|---------------|--------|-----|------------|-------|---------------|----------------|-------------------|---------------|-----------------------|-------------------|
| ROY1304WH-DC | White | N/A | N/A | N/A | 1320mm | 4 | ABS | 4w to 33w | 245/210/180/145/105 | Included |
| R0Y1304WHL-DC | White | 18w | 1500Lm | 4000K | 1320mm | 4 | ABS | 4w to 33w | 245/210/180/145/105 | Included |



ENERGY SAVING DC





Seattle DC

1400MM NEW GENERATION DC CEILING FAN


- Latest in Energy Saving DC ceiling fan technology.
- New blade design for maximum air circulation.
- Suitable for indoor and covered outdoor applications.
- Five speed RF remote control with timer included.

DC Fans will use approximately 50-75% LESS POWER than a comparable AC fan with similar performance levels.

- Pre-balanced for smoother, quieter performance.
- Three precision moulded timber style ABS blades.
- Reversible function conveniently located on the remote.
- Quick connect wiring and fittings for easy install.

| Model | Colour | Sweep Size | Blade Count | Blade Material | Motor Watt | Speed H to L (RPM) | Remote Control |
|--------------------|------------------|---------------|----------------|-------------------|---------------|-----------------------|-------------------|
| SEA1403L0-DC/WN-DC | Light Oak/Walnut | 1400mm | 3 | ABS | 5w to 38w | 206/186/161/120/86 | Included |

ventair



Mariah

1320MM NEW GENERATION DESIGNER CEILING FAN

- Latest ceiling fan technology and design.
- Excellent air circulation and cooling effect.
- Pre-balanced for smoother, quieter operation.
- High quality 18W LED light option.

- Five precision moulded ABS blades.
- Premium long life motor and components.
- Reversible airflow option for summer or winter.
- Quick connect wiring and fittings for easy install.

| Model | Colour | LED | Output | CCT | Sweep Size | Blade Count | Blade Material | Motor Watt | Speed H/M/L (RPM) | Remote Adaptable |
|-------------|--------|-----|--------|-------|---------------|----------------|-------------------|---------------|----------------------|---------------------|
| MAR1305WH | White | N/A | N/A | N/A | 1320mm | 5 | ABS | 75w | 240/165/110 | NGCFRC or UCFR |
| MAR1305WH-L | White | 18w | 1500Lm | 4000K | 1320mm | 5 | ABS | 75w | 240/165/110 | NGCFRC or UCFR |





Malibu IP55

1320MM NEW GENERATION OUTDOOR CEILING FAN

- IP55 Dust and Water protection rating.
- Engineered for large area air circulation.
- Up to 50% more air circulation than timber blade fans. Premium long life motor and components.
- · Designed specifically for outdoor and coastal applications.
- Pre-balanced for smoother, guieter operation.
- Four durable ABS moulded blades.
- Reversible airflow option for summer or winter.
- Quick connect wiring and fittings for easy install.

| Model | Colour | Sweep Size | Blade Count | Blade Material | Motor Watt | Speed H/M/L (RPM) | Remote Adaptable |
|-----------|----------|---------------|----------------|-------------------|---------------|----------------------|---------------------|
| MAL1404TI | Titanium | 1320mm | 4 | ABS | 100w | 255/161/104 | NGCFRC or UCFR |





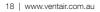
National

ALL WEATHER DESIGNED FOR THE OUTDOORS

1320MM HIGH PERFORMANCE OUTDOOR FAN

- Full 316 Marine Grade Stainless Steel construction.
- Excellent air movement and cooling effect.
- Ideal for covered outdoor and coastal regions.
- Premium long life ball bearing motor.
- Reversible airflow option for summer or winter.
- Easy install with quick connect wiring and quick fix blades.
- 316 Grade Stainless Steel 900mm extension rod available.

| Model | Sweep | Blade | Blade | Motor | Speed H/M/L | Remote |
|-----------|--------|-------|---------------------|-------|-------------|--------------|
| | Size | Count | Material | Watt | (RPM) | Adaptable |
| Z524EXTSS | 1320mm | 4 | 316 Stainless Steel | 75w | 230/130/80 | VRFR or UCFR |







Bullet

1220MM NEW GENERATION CEILING FAN

- Latest ceiling fan technology and design.
- Suitable for indoor/covered outdoor applications.
- Light option available.
- Pre-balanced for smoother, quieter operation.
- Three precision moulded ABS blades.
- Premium long life motor and components.
- Reversible airflow option for summer or winter.
- Quick connect wiring and fittings for easy install.

| Model | Colour | Sweep Size | Blade Count | Blade Material | Motor Watt | Speed H/M/L (RPM) | Light Type | Remote Adaptable |
|------------------|----------------|---------------|-------------|----------------|---------------|----------------------|---------------|---------------------|
| BUL1203WH/TI | White/Titanium | 1220mm | 3 | ABS | 45w | 210/155/102 | NA | NGCFRC or UCFR |
| BUL1203WH-L/TI-L | White/Titanium | 1220mm | 3 | ABS | 45w | 210/155/102 | 1 x B22 | NGCFRC or UCFR |

ventair





Manhattan

ENCLOSED CEILING FAN WITH LED LIGHT

- Fully enclosed ceiling fan with 360° LED light diffuser.
- Unique stylish design offers a safe, clean and compact look.
- Quality rotating louvre creates widespread variable air circulation.
- Extra safe enclosed blade design ideal for bedrooms and living areas.
- 22 Watt dimmable natural LED light.
- 3 Speed remote with LED dimmer.

| Model | Grille Colour | Diameter | Blade Count | Blade Material | Motor Watt | Speed H/M/L | Light Output | Light Colour | LED Output | Remote Control | _ |
|-------------|---------------|----------|----------------|-------------------|---------------|----------------|-----------------|---------------|------------|-------------------|---|
| MANH40WH/BL | White/Black | 570mm | 3 | ABS | 78w | 1300/1150/1000 | 22 watt LED | Natural White | 1400Lm | Yes | |



WHITE OR BLACK GRILLE OPTION

19月1日日

ventair



Model

VCFLED-WW

VCFLED-NW

Remote Controls

(10mm Standard thread)

(10mm Standard thread)

Description

Universal 18w LED Fan Light, Warm White 3000k, 1650Lm

Universal 18w LED Fan Light, Natural White 4000k, 1650Lm

| QUER | I ICIC. | | CT CONTRACTOR | QUCK | BR CT |
|-------|---|--------|---|-------|--|
| Model | Description | Model | Description | Model | Description |
| UCFR | Universal 3 speed Remote Control to suit New Generation and Traditional Ceiling Fans. | NGCFRC | Premium 3 Speed RF Remote Control Kit with timer function. Includes 1-9 Hr Timer function. Suits New Gen Ceiling Fans. | VRFR | 3 speed Radio Frequency Remote Control kit suits most Ventair Trac Fans. |

Light Kits

| ONT | H WARA |
|-----|--------|
| 2 | 23 |
| EAR | RANT |
| | |

| 1 | | |
|---|--|--|
| | | |
| | | |
| | | |

| Model | Description |
|-------|--|
| VCLW | 180mm White Clipper Light with 1 x B22 |







| Model | Description | |
|------------|---|-----|
| NGCANOPYBL | Black Canopy required for pitched ceilings or extension rods to suit Seattle DC Ceiling fans. | 18° |

Extension Rods

Ceiling fan extension rods for various models. All extension rods come with **quick connect wiring loom**.

| Model | Description |
|------------------|--|
| VEXRS316900 | 900mm 316 Stainless Steel to suit the NATIONAL |
| MARXR90-WH/TI | 900mm to suit MARIAH and BULLET White/Titanium |
| HRMXR90-WH/TI/BL | 900mm to suit HARMONY II, ROYALE II and MALIBU IP55 White/Titanium/Black |
| HRMXR90-WH-DC | 900mm to suit ROYALE II DC White |
| SEAWASXR90-BL | 900mm to suit SEATTLE DC Black |





Zephyr II

WALL MOUNTED COOLING FAN

- Wall mounted three speed cooling fan.
- Oscillating and tilt adjustable head helps cool the whole room.
- AC Plug and lead makes installing easy.
- 0.5hr-7.5hr Timer (Remote model only).
- Wind/Breeze/Sleep Mode (Remote model only).

| Model | Control | Colour | Fan Slze | Grille Size | Motor Wattage | Speed H/M/L (RPM) | Ball Bearing |
|---------|----------------|--------|----------|-------------|---------------|-------------------|----------------|
| ZEP40PC | Pull Cord | White | 400mm | 450mm | 65w | 1300/1150/950 | Sleeve Bearing |
| ZEP40R | Remote Control | White | 400mm | 450mm | 65w | 1300/1150/950 | Sleeve Bearing |





Orbital

450MM COMMERCIAL GRADE CEILING MOUNT FAN

- 360 degree orbital motion for maximum cooling.
- High airflow, low noise.
- New anti-vibration patented blade design.
- Ideal for warmer climate areas.
- Three speed settings.
- Wall switch included.

| Model | Control | Colour | Fan Slze | Grille Size | Motor Wattage | Speed H/M/L (RPM) | Ball Bearing |
|-------|--------------|--------|----------|-------------|---------------|-------------------|--------------|
| ORB45 | Wall Control | White | 450mm | 515mm | 160w | 1400/1200/900 | Ball Bearing |

ventair




Pedestal

450 & 750MM HEAVY DUTY PEDESTAL COOLING FAN

- Oscillating and tilt adjustable head.
- High airflow, low noise.
- New anti-vibration patented blade design.
- Three and four speed settings.
- Adjustable head height.
- Heavy duty metal base.

| Model | Colour | Fan Size | Grille Size | Max Height | Motor Wattage | Speed H/M/L (RPM) | Ball Bearing |
|-------|--------|----------|-------------|------------|---------------|--------------------|--------------|
| PED45 | Black | 450mm | 515mm | 1500mm | 160w | 1400/1250/1100/900 | Ball Bearing |
| PED75 | Black | 750mm | 810mm | 1700mm | 280w | 1400/1270/1150 | Ball Bearing |





- Oscillating and tilt adjustable head.
- High airflow, low noise.

- New anti-vibration patented blade design.
- Three speed settings.

| Model | Control | Colour | Fan Slze | Grille Size | Motor Wattage | Speed H/M/L (RPM) | Ball Bearing |
|-------|----------------|--------|----------|-------------|---------------|-------------------|--------------|
| WAL45 | Pull Cord | Black | 450mm | 515mm | 160w | 1400/1300/1100 | Ball Bearing |
| WAL75 | 3 Speed Switch | Black | 750mm | 810mm | 280w | 1400/1270/1150 | Ball Bearing |

ventair





www.ventair.com.au

Phone: +61 3 9775 0556 Fax: +61 3 9775 0775 4 Capital Place, Carrum Downs Vic 3201 Australia

